

Performance Assessment of Data Prefetchers in High Error Rate Technologies

Nikos Foutris, Dimitris Gizopoulos, Athanasios Chatzidimitriou
University of Athens, Dept. of Informatics & Telecom., Greece



John Kalamatianos, Vilas Sridharan
AMD, USA



SELSE 2014, Stanford, US



cal@di

Outline

Background

Motivation

Scope

Performance Impact

Performance Variability

Conclusions

Background

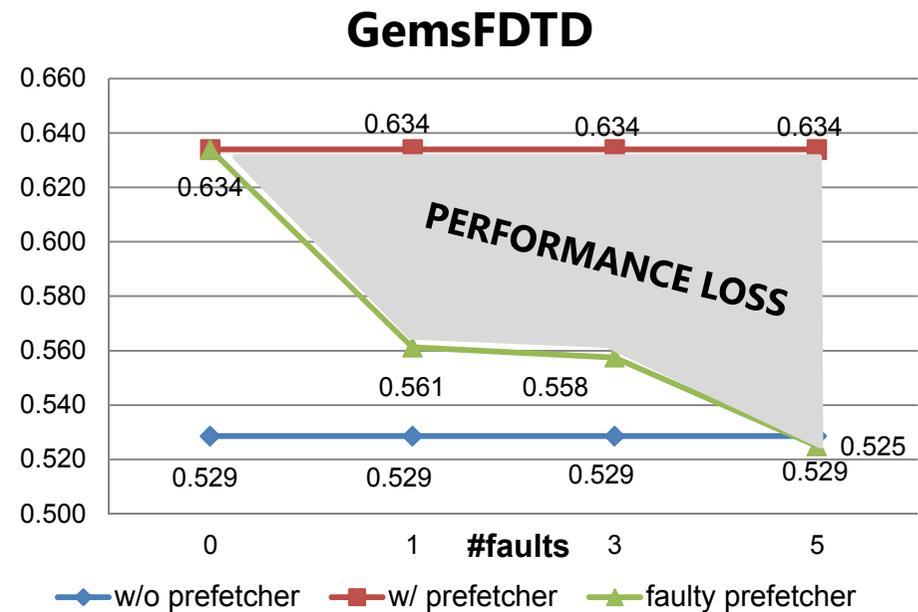
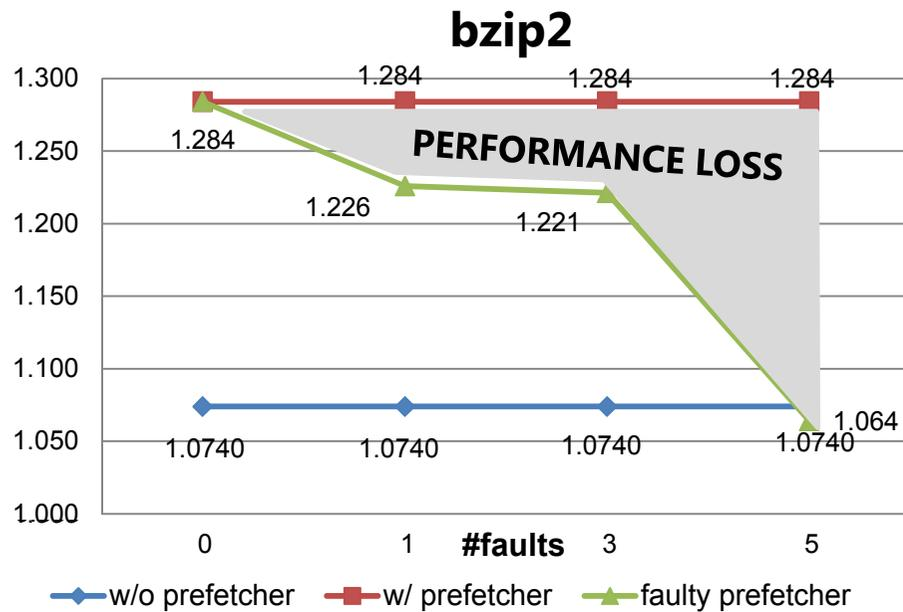
- Hide latency of memory accesses
 - cache memory
 - **prefetcher**
- Extreme integration levels
- Near-threshold voltage operation
- **High SRAM cell failure probability**
 - pfail 10^{-6} to 10^{-4} (single-bit failure)
 - 5,000-bit SRAM @ 12nm \rightarrow 7.25E-1 (cum. prob. of 5-faults)
- **Measure prefetcher's reliability**

Background (2)

- **Stride data prefetcher**
 - prefetch data based on memory access patterns
- **Program correctness unaffected***
- **Impact performance:**
 - reduce **prefetch coverage**
 - reduce **prefetch accuracy**
 - degrade **prefetch timeliness**


*N. Foutris, D. Gizopoulos, J. Kalamatianos, V. Sridharan, "Assessing the impact of hard faults in performance components of modern microprocessors," ICCD, 2013.

Motivation



**severely impacts performance
(more than 17%)**

Motivation (2)



Worst vs. Best IPC → 17 percentage points

Scope

- x86-64 architecture
 - **L1 stride data prefetcher**
- Reliability evaluation
 - **multi-bit permanent fault**
 - prefetch table, prefetch input & request queue
- Performance degradation
- Performance variability

Experimental Setup

- **PTLsim** x86 architectural simulator
 - L1 data cache stride prefetcher

Parameter	Setting
Prefetch input queue	8 entries
Prefetch table	64 entries, direct-mapped, PC-indexed
Confidence size	3 bits (threshold: 2)
Stride size	5 bits
Prefetch distance	Address + Stride, Address + 2*Stride
Prefetch request queue	8 entries

- 29 SPEC CPU2006 (SimPoint-based)
- 120M committed instr. (20M warm-up)

Experimental Setup (2)

- **single, triple, quintuple-faults**
- tag, load address, stride, confidence, LRU, valid, prefetch request queue, prefetch input queue
- **26,100** fault simulation experiments
 - 99% confidence level, 3% error margin

Workload profiling

- SPEC CPU2006 benchmarks
- Stream of memory access patterns
- **IPC impact** from the data prefetcher
 - on average **6.85% IPC speed-up**
- Prefetch-**friendly** vs. Prefetch-**unfriendly**
 - IPC change **greater than** average speedup
 - IPC change **less than** average speedup

Prefetch-unfriendly

unfriendly benchmarks	IPC (%) Speed-up	unfriendly benchmarks	IPC (%) Speed-up
perlbench	2.58	hmmer	0.62
gcc	1.89	sjeng	0.07
mcf	0.16	b2564	0.07
milc	0.16	astar	3.01
gromacs	0.34	sphinx3	0.67
cactusADM	0.60	xalancbmk	3.80
namd	0.42	average	1.780
gobmk	4.73		
povray			
calculix			

**Average IPC speedup 1.780%
(overall speedup 6.85%)**

Low impact on IPC

*milc's IPC is

Prefetch-friendly

friendly benchmarks	IPC (%) Speed-up
---------------------	------------------

bzip2	19.99
-------	-------

bwar	
------	--

Average IPC speedup 15.887%
(overall speedup 6.85%)

amesu	7.55
-------	------

dealII	9.61
--------	------

soplex	9.50
--------	------

GemsFDTD	19.66
----------	-------

libquantum	17.20
------------	-------

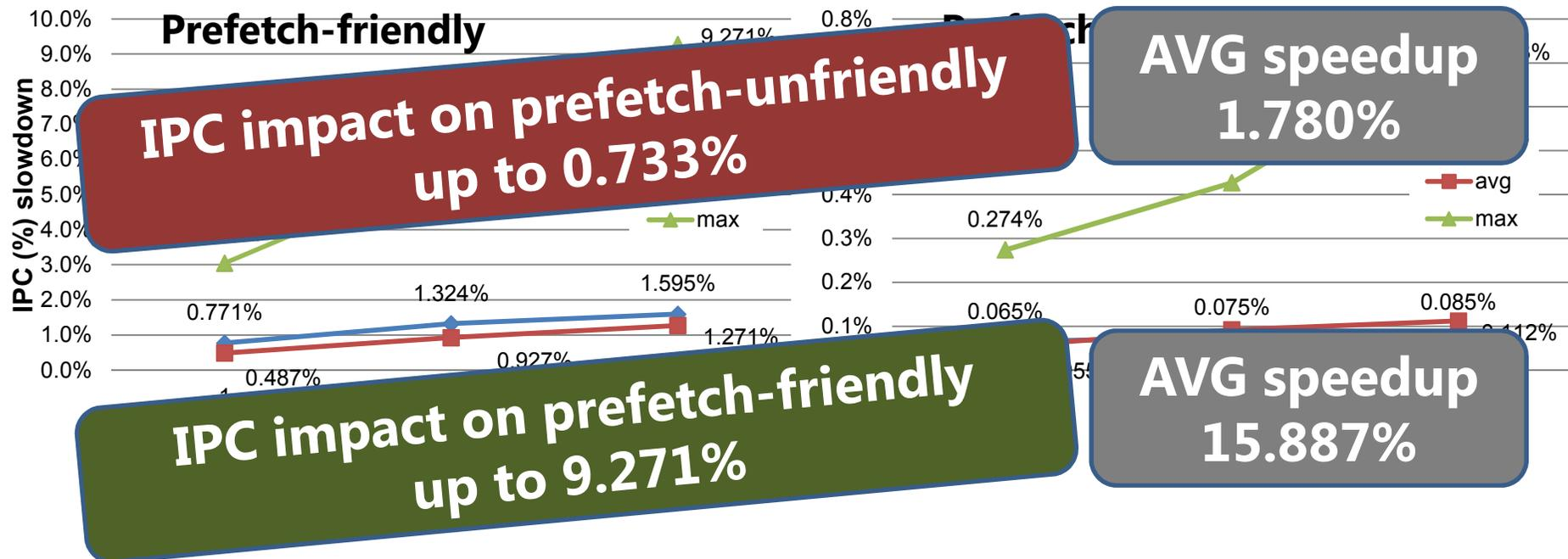
tonto	15.91
-------	-------

wrf	34.59
-----	-------

High impact on IPC

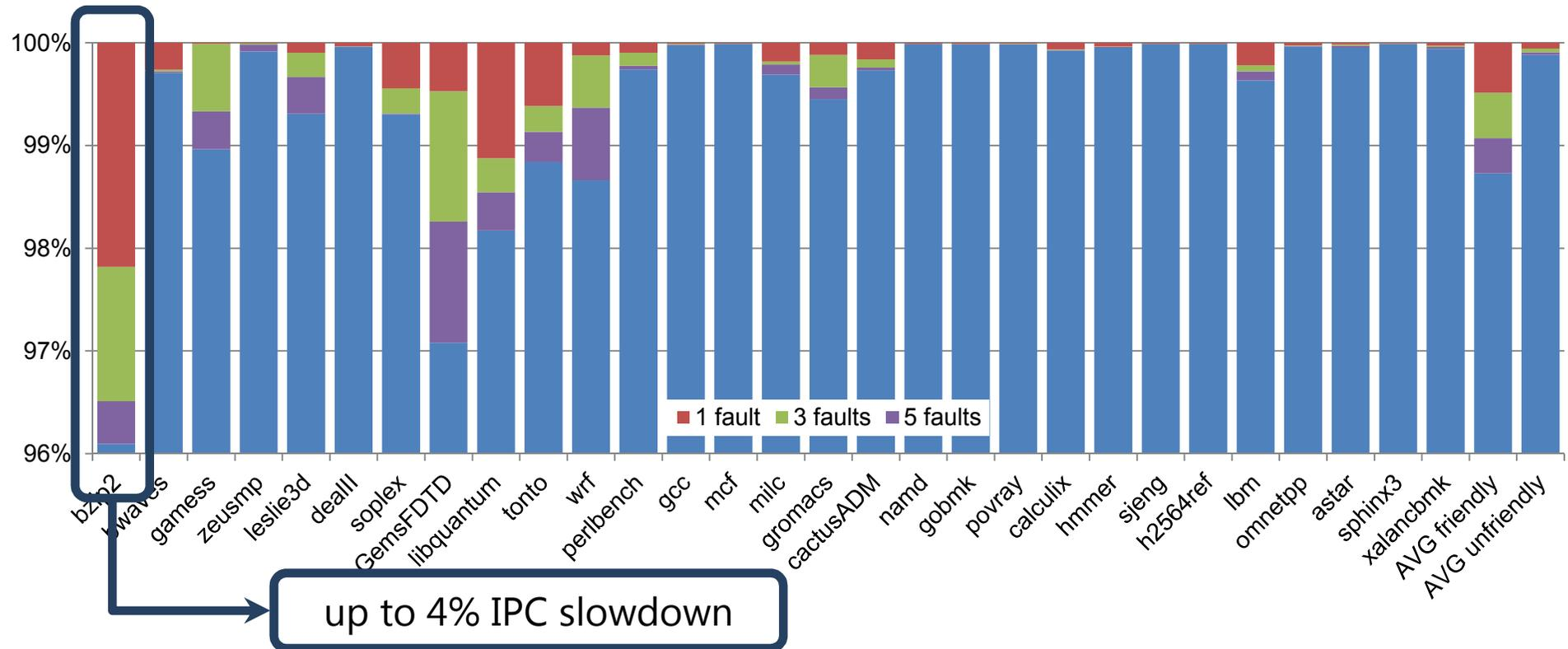
Performance impact

- **IPC impact** due to **multi-bit faults** on **PT**



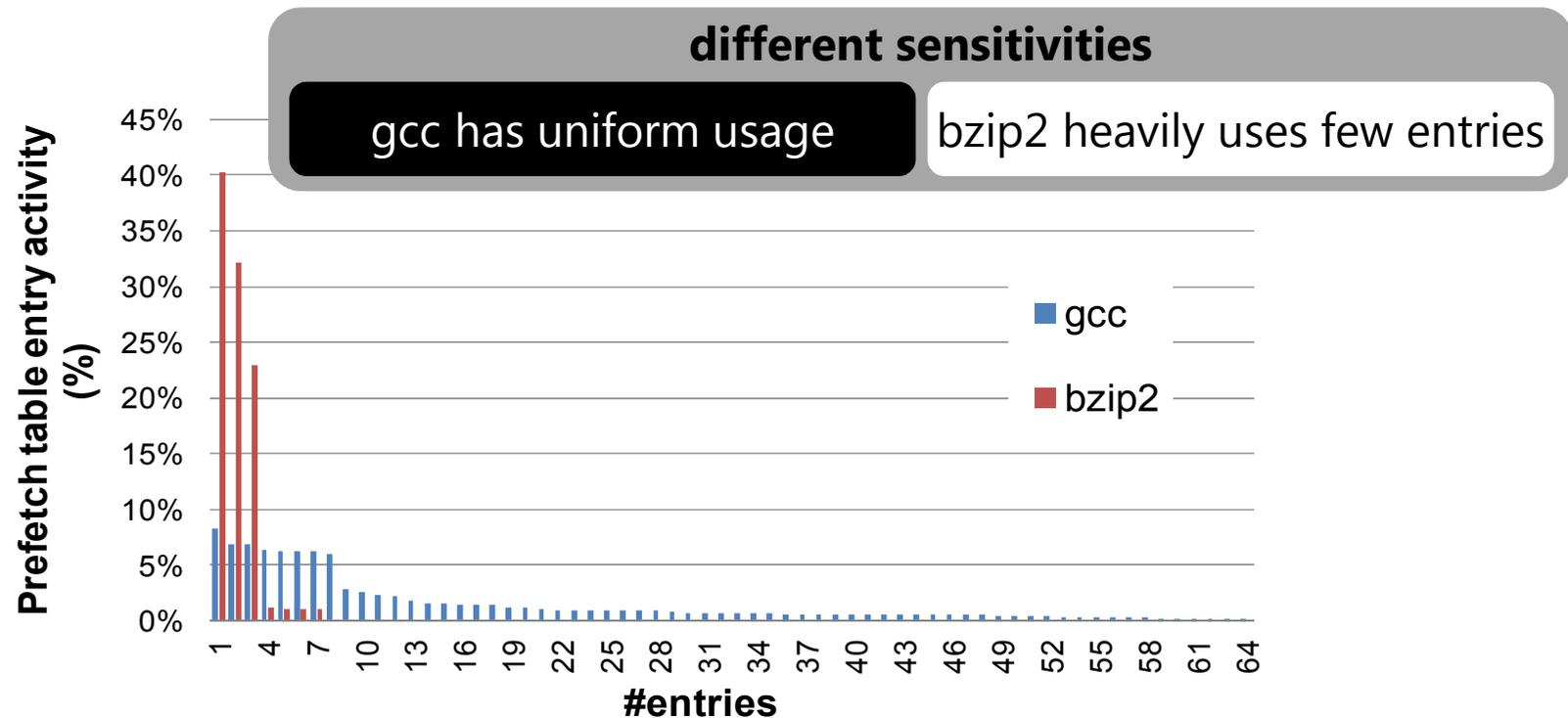
Performance impact (2)

- Average IPC (%) slowdown



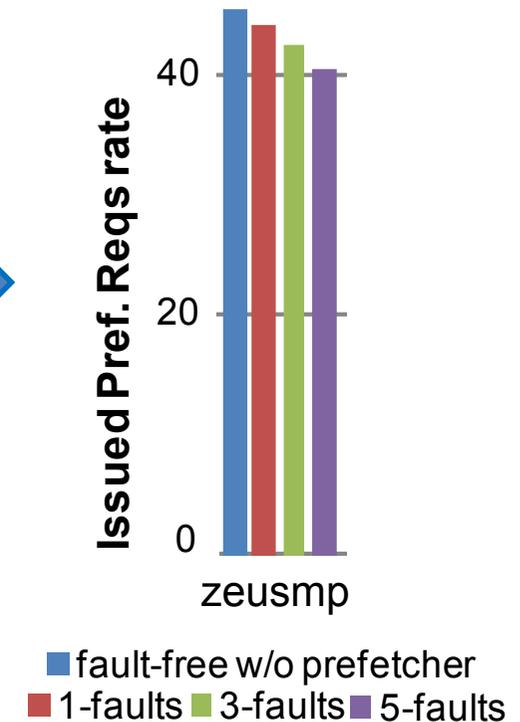
Performance impact (3)

- Distribution of prefetch addresses** across prefetch table entries

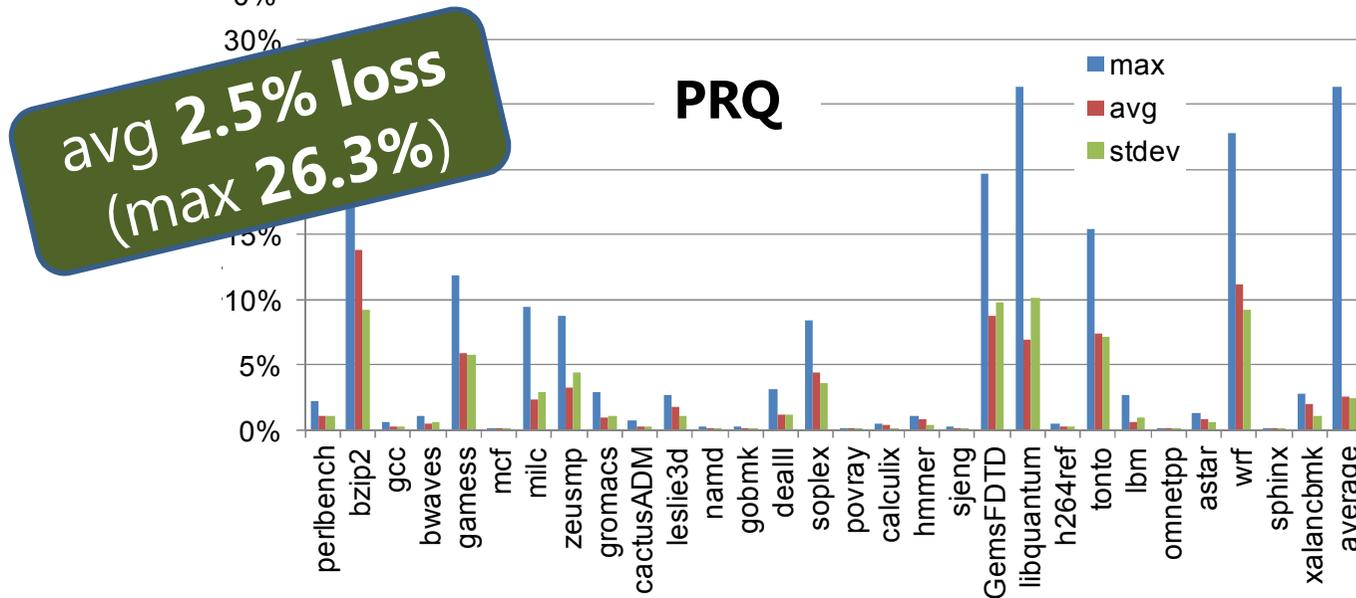
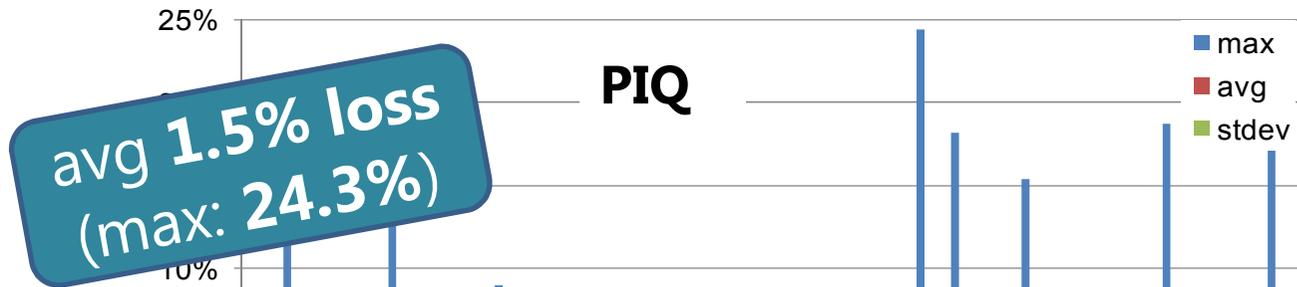


Performance impact (4)

- **Prefetch request rate**
 - drops from 22 to 20 per 1,000 committed instr.
- **L1 miss rate**
 - increases from 26 to 27 per 1,000 committed instr.



Performance impact (5)



Performance impact (6)

- Fault location determines the extent of the performance impact
- Prefetch Input Queue
 - entries **uniformly** utilized
 - top to bottom: 35% ...7%
- Prefetch Request Queue
 - High utilization of **top entries**
 - top 3: 95% activity

Findings summary

- Performance **severely degraded** from faulty L1 cache stride data prefetcher:
 - up to 24% due to PIQ faults
 - up to 26% due to PRQ faults
 - up to 18% due to PT faults
- **Prefetch throttling, Cache pollution**
- Benchmarks with **high repeatable** address patterns are the **most susceptible to IPC loss**

Performance variability

- **Large variation** in IPC under the presence of **different single faults**
- All cores are affected by **the same number** of faults:
 - up to 7% for the PT
 - up to 24% for the PIQ
 - up to 26% for the PRQ

Performance variability (2)

- Each core is affected by **different number** of faults (multi-bit faults):
 - up to 18% for PT
 - up to 24% for PIQ
 - up to 26% for PRQ

Performance variability (3)

- Difference between best- and worst-case is **not an outlier**
- **Standard deviation:**
 - up to 4.5% for PT
 - up to 2.0% for PIQ
 - up to 2.4% for PRQ

Conclusions

- L1 cache stride data **prefetcher**
- Multi-bit permanent faults
- Severely impacts performance
 - **up to 26% slowdown**
- Increases inter-core performance variability
 - **stdev more than 4.5%**
- **Protect prefetcher**

Thank You!

